

ACTION PLAN GRANTS / 2009-2010

Back to List of Programs

HIGHLIGHTS: Provides funding to other organizations to advance the Council's Action Plan. Good visibility, concrete deliverables. The last Action Plan Grants were awarded 2007-08. No funding means that this program will be put on hold indefinitely.

SECURED FUNDING


Stated in US Dollars (Indirect Included)

Expense 🖊

A. Grants	\$100,000
B. Grants management	\$5,000
C. Expense Item	\$0
Total Expense	\$105,000
Income 🖊	

Total Income \$0

FUNDS NEEDED \$105,000



OVERVIEW

Program Description /

Historically, the GOM Council's Action Plan Grants program releases an request for proposals each year. Successful applicants implement projects that support the specific and measureable objectives in the Council's Action Plan Goals of Habitat, Contaminants, and Sustainable Maritime Activities. For more specific detail on past Action Plan Grants, follow the link below.

More Info 🖊

Click to Visit Web Site

Deliverables Approximately ten \$10,000 grants would be awarded.

Strengths: Good visibility and public relations for the Council; builds community interest and capacity; On-the-ground action.

Weaknesses: Some applicant groups do not do a good job of publicizing the Council's support and Action Plan goals

Opportunities: Try to leverage funds from current federal and nonprofit funders who have an interest in supporting large and targeted GOM intiatives

Threats: There is currently no funding for grants or grants management /

Action Plan /

List how program corresponds with the AP

The program could advance any number of Action Plan activities, depending on the grants approved.

Linkages /

Internal: All committees and subcommittees for expertise and review of grant proposals; Council Coordinator; Fund Development Coordinator; US Gulf of Maine Associtation External: Partner organizations in the GOM

FUNDING 🖊	Jul	Aug	Sep	Oct	Nov	Dec	Jan	Feb	Mar	Apr	May	Jun
Grants	×	×	×	×	×	×	×	×	×	×	×	×

FUNDING PROPOSALS /

Activity	Funder	Type of Funds	Amount (US)	Decision Date	Result
Total			\$0		

COMMITTEE MEMBERSHIP 🖊



US Co-chair: CA Co-chair:

Member	Organization/Entity	Jurisdiction	Phone	Email
Tracey Barbrick	NS Department of Environment	Nova Scotia	903.424.7337	barbritl@gov.ns.ca
Seth Barker	ME Department of Marine Resources	Maine	207.633.9507	seth.barker@maine.gov
Catherine Coletti	NH Department of Environmental Services	New Hampshire	603.559.1500	catherine.coletti@des.nh.gov
Kathryn Glenn	MA Office of Coastal Zone Management	Massachusetts	617.626.1200	kathryn.glenn@state.ma.us
Betsy Nicholson	National Oceanic and Atmospheric Adminstration	United States	603.862.1205	betsy.nicholson@noaa.gov
Kathryn Parlee	Environment Canada	Canada	902.426.1719	kathryn.parlee@ec.gc.ca
Rob Laposi	NB Department of Environment	New Brunswick		

<u>Updated:</u> 05/19/2009 7:15 AM



CLIMATE CHANGE NETWORK / 2009-2010

Back to List of Programs

HIGHLIGHTS: The network will focus on opportunistic information exchange and knowledge building.

SECURED FUNDING

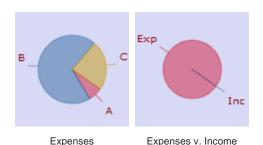
Stated in US Dollars (Indirect Included)

Expense /

B. Policy maker outreach C. US/CA coordination	\$105,000 \$35.00
C. US/CA coordination	\$35,00
	. ,
Total Expense	\$150,00

Total Income \$0

FUNDS NEEDED \$150,000



OVERVIEW

Program Description /

The Climate Change Network strives to bring the latest climate change science, impacts, and adaptation information to the Gulf of Maine community. The goals of the Network are to help enhance awareness of how projected climate change will impact the Gulf of Maine region, help those working on other environmental issues to understand how climate change will influence their work, work toward adaptation strategies, and facilitate networking and communication between the various groups, agencies, and academics.

More Info 🖊

- Deliverables Provide technical assistance to the GoMC committees and working group through establishing and maintaining the Network
 - Coordinate US and Cdn decision making activities as related to climate change information
 - Provide print and web information about climate change impacts and adaptation to stakeholders
 - Deliver climate change information through workshops, seminars and annual conference.

Strengths: Facilitates the networking of all parties interested in climate change. 🖊

Weaknesses: Both labour and resource intensive in order to maintain and grow those network opportunities.

Opportunities: Networking will identify and expand knowledge of climate change impacts on Gulf of Maine.

Threats: Lack of pertinent knowledge. Need relevant participation.

Action Plan 🖊

List how program corresponds with the AP

1.17 Conduct risk analysis and prioritize the vectors of invasive species and understand the effects of climate

- change.
- 1.18 Convene stakeholder workshops to identify and promote mitigative and adaptive strategies for dealing with sea level rise and changes in water quality related to climate change.
- 1.20 Enhance the climate change module of the Council's on-line KnowledgeBase by compiling programs, best practices and other information.
- 1.21 Investigate and propose regional climate change adaptation strategies
- 1.22 Initiate the Climate Change Network and coordinate



Climate Change Action Plan Activities for years one and

- 1.5 Prepare regional criteria to identify coastal habitats at risk from sea level rise and other climate change impacts; integrate into habitat restoration decision-making.
- 1.6 Compile and disseminate information on coastal habitats and watersheds at risk due to climate change.

Linkages 🖋

Internal: All subcommittees

External: EPA, NOAA, EC, DFO and most state and provincial

agencies

FUNDING /	Jul	Aug	Sep	Oct	Nov	Dec	Jan	Feb	Mar	Apr	May	Jun
Technical assistance	×	×	×	×	×	×	×	×	×	×	×	×
Policy maker outreach	×	×	×	×	×	×	×	×	×	×	×	×
US/CA coordination	×	×	×	×	×	X	×	×	×	×	×	×

FUNDING PROPOSALS 🖊

Activity	Funder	Type of Funds	Amount (US)	Decision Date	Result
Sea level rise adapation TA	US Congress/NEGC request	Cash	\$50,000		
EC Budget	Environment Canada	In-kind	\$10,000		
Funding for Activities	Environment Canada (O&M FY10)	Cash	\$9,880		
Total			\$69,880		

COMMITTEE MEMBERSHIP /

US Co-chair: Bill Burtis (See below for contact information) **CA Co-chair:** Gary Lines (See below for contact information)

Member	Organization/Entity	Jurisdiction	Phone	Email
Gary Lines	Enviornment Canada	Canada	902-426-5739	gary.lines@ec.gc.ca
Bill Burtis	Clean Air Cool Planet	United States	603-422-6464	bburtis@cleanair- coolplanet.org
Gail Chmura	McGill University	Canada	514-398-4958	gail.chmura@mcgill.ca
Krista Kavanaugh	St. Francis Xavier University	Nova Scotia		kkavanau@stfx.ca
Kate Morrison	Nature Conservancy	Massachusetts	617-227-7017	kkmorrison@tnc.org
Kyle McKenzie	Dalhousie University	Nova Scotia	902-494-6517	kyle.mckenzie@dal.ca
Ian Reeves	ACAP Saint John	New Brunswick	506-652-2227	ireeves.ian@gmail.com
Scott Ryan	Acadia University	Nova Scotia	902-585-1687	scott.ryan@sartek.ca
Ms. Esperanza Stancioff	University of Maine	Maine	207-832-0343	esp@umext.maine.edu
Ms. Christine Tilberg	ESIP	United States	207-929-8079	ctilburg@securespeed.us
Ms. Michele Tremblay	Gulf of Maine Council (Working Group)	United States	603-796-2615	info@gulfofmaine.org
Committee Member				
Committee Member				
Committee Member				

<u>Updated:</u> 06/16/2009 11:55 AM



ECOSYSTEM INDICATOR PARTNERSHIP / 2009-2010

Back to List of Programs

HIGHLIGHTS: Funding is needed to continue program management beyond August 5, 2009 and to keep project momentum until decision is known about the NROC-sponsored US Congressional request. DOI is funding two projects for \$5,000. DFO and EPA are looking at funding options through December 31, 2009. ESIP has produced well branded products - introductory factsheet, business card, folders.

SECURED FUNDING

Stated in US Dollars (Indirect Included)

Expense 🖊

A.	Program Manager	\$78,560
В.	Web Services	\$3,500


Total Expense \$82,060



A. Environment CA FY 10 Funds \$2,007

Total Income \$2,007

FUNDS NEEDED \$80,053



OVERVIEW

Program Description /

ESIP aggregates data for six indicator themes (climate change, coastal development, contaminants, eutrophication, fisheries and aquaculture, and habitat). ESIP provides tools for managers and decision makers to observe trends for more than 25 indicators and compare trends from associated with multiple jurisdictions and data providers.

More Info 🖋

Click to Visit Web Site

Deliverables Under development at Annual ESIP Steering Comm Meeting May 26 & 27, 2009

 Possible deliverables include general fact sheet announcing priority indicators, specific fact sheets for climate change and eutrophication, and training workshops aimed at ESIP users.

Strengths: More than 100 organizations participating in subcommittees

Weaknesses: Small membership from states and provinces as well as local organizations \checkmark

Opportunities: Build stronger alliances with regional groups with similar interests and concerns

Threats: Loss of Program Manager, as no major funding sources identified and secured.

Action Plan /

List how program corresponds with the AP

1.8 Implement the Council's Strategy for Gulf of Maine
Ecosystem Indicators and State of the Environment
Reporting'

Linkages /

Internal: Climate Change Network, Gulfwatch, Habitat Monitoring Subcommittee

External: Over 100 volunteers from academic, government, industry and public organizations; St. Croix International Waterway Commission and NB Environemntal Trust Fund collaboration for impervious surfaces project

FUNDING /	Jul	Aug	Sep	Oct	Nov	Dec	Jan	Feb	Mar	Apr	May	Jun
Program Manager	×	×	×	×	×	×	×	×	×	×	×	×





Activity	Funder	Type of Funds	Amount (US)	Decision Date	Result
Climate change indicators	NOAA/SARP (100 K)	Cash	\$100,000		Denied
Mass contaminants, fisheries and aquaculture	Mass Environmental Trust	Cash	\$31,400		Denied
ESIP manager support	Environment Canada FY11	Cash	\$12,160		
NH climate change, coastal development, contaminants and fisheries/aquaculture	NH Coastal Program (16,947)	Cash	\$17,000		Denied
ESIP tool, SOE reporting, training	US Congress/NEGC request	Cash	\$250,000		
Total			\$410,560		

COMMITTEE MEMBERSHIP 🖊

US Co-chair: Susan Russell-Robinson (See below for contact information) **CA Co-chair:** Kathryn Parlee (See below for contact information)

Member	Organization/Entity	Jurisdiction	Phone	Email
Susan Russell- Robinson	DOI/U.S.Geological Survey	United States	703.648.6682	srussell@usgs.gov
Kathryn Parlee	EC	Canada		parlee.kathryn@ec.gc.ca
Adria Elskus	UMaine/U.S. Geological Survey	United States		aelskus@usgs.gov
Diane Gould	U.S. EPA	United States		gould.diane@epa.gov
Al Hanson	EC	Canada		Al.Hanson@EC.GC.CA
Jawed Hameedi	NOAA	United States		jawed.hameedi@noaa.gov
Jim Latimer	U.S. EPA	United States		latimer.jim@epa.gov
Gary Lines	EC	Canada		gary.lines@ec.gc.ca
Gary Matlock	NOAA	United States		gary.c.matlock@noaa.gov
Jason Naug	DFO	Canada		NaugJ@mar.dfo- mpo.gc.ca
Hilary Neckles	U.S. Geological Survey	United States		hneckles@usgs.gov
Charlie Strobel	U.S. EPA	United States		strobel.charles@epamail.epa.gov
Marilyn ten Brink	U.S. EPA	United States		Tenbrink.Marilyn@epamail.epa.gov
Peter Wells	Dalhousie/Acadia University	Canada		oceans2@ns.sympatico.ca

Updated: 06/16/2009 4:36 PM



GULF OF MAINE MAPPING INITIATIVE / 2009-2010

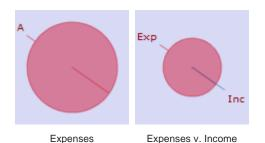
Back to List of Programs

HIGHLIGHTS: No funding for a coordinator position means that coordination and organization will fall to committee members, and regional collaboration will be diminished.

SECURED FUNDING Stated in US Dollars (Indirect Included) Expense A. Coordinator \$46,600 Total Expense \$46,600 Income

Total Income \$0

FUNDS NEEDED \$46,600



OVERVIEW

Program Description /

Coordinate seafloor mapping in the Gulf of Maine, with the ultimate goal of developing benthic habitat maps from the intertidal zone to the deep subtidal for the entire GoM ecosystem. Since holding a Planning Workshop in February 2006, GOMMI has been working toward four main objectives: broaden base of support for GOMMI; Coordinate mapping efforts in the GOM; complete a pilot mapping project on Cashes Ledge; map priority areas. These objectives continue to guide GOMMI's work.

More Info / Click to Visit Web Site

Deliverables Updated High-Resolution Seafloor Mapping Coverage Map

- Monthly GOMMI Steering Committee Conference Calls & Call Summaries
- E-newsletter
- Workshop: Shallow Water Mapping in GOM DOI Holdings
- GOMMI Brochure Publication
- Facilitate Publication of Seafloor Mapping Data on GOM Biogeographical Information System
- Establish GOMMI office space in the new Integrated Ocean and Coastal Mapping Data Processing Center at UNH's Coastal and Ocean Mapping/Joint Hydrographic Center
- Plan, coordinate and fund GOMMI and other regional seafloor mapping projects
- Assist or coordinate data integration efforts (e.g. marine cadastre effort to integrate seafloor benthic data, Massachusetts Ocean Partnership, Gulf of Maine Biogeographical Information Systems, etc.)
- Promote mapping standards directly & through mapping coordination
- Workshop Proceedings & Distribution
- GOMC Working Group Information Packets
- GOMMI 2-yr Planning Mtg
- Database of Gulf of Maine Mapping Activities
- 2010-2011 GOMMI Workplan
- Fundraising Strategy & Fundraising (private donors, foundations)

Strengths: GOMMI has a diverse and large steering committee membership. The need for seafloor mapping to guide research,



management decisions, policy making, ecosystem-based management approaches, and commercial activities, and ocean development is widely recognized by all stakeholders **Weaknesses:** no sustained funding for GOMMI coordinator, securing funding to leverage or initiate seafloor mapping efforts, lack of continued representation from Canadian agencies **Opportunities:** partnership with MA seafloor mapping program thru Coastal Zone Management and Division of Marine Fisheries; advancing outcomes of 3 workshops; participating in a mapping collaborative with regional and international partners, NROC working group requests for seafloor mapping **Threats:** institutional memory difficult to maintain w. steering committee membership shifting, lack of consistent funding for coordinator

Action Plan 🖋

List how program corresponds with the AP
In providing baseline benthic substrate & habitat data to aid ecosystem-based management, decision making, research and monitoring, seafloor mapping supports goal
#1

Linkages 🖊

Internal: every one that can benefit from seafloor mapping External: Seafloor Mapping US Congress/NEGC request - \$1,500,000; GOMOOS, CoML, IOCM, NOAA, USGS, NRCAN, state and provincial agencies, seafloor mapping consulting, Center for Coastal and Ocean Mapping at UNH, Office of Coast Survey, National Park Service, Canadian Healthy Oceans Network, Gulf of Maine Research Institute, etc.

FUNDING /	Jul	Aug	Sep	Oct	Nov	Dec	Jan	Feb	Mar	Apr	May	Jun
GOMMI Coordinator	×	×	×	×	X	×	×	×	×	×	×	×

FUNDING PROPOSALS 🖊

Activity	Funder	Type of Funds	Amount (US)	Decision Date	Result
Total			\$0		

COMMITTEE MEMBERSHIP 🖊

US Co-chair: Megan Tyrrell (See below for contact information) **CA Co-chair:**

Member	Organization/Entity	Jurisdiction	Phone	Email
Megan Tyrrell	National Park Service	United States	508.487.3262	mtyrrell01@yahoo.com
Tracy Hart	GOMMI Coordinator	United States		harttrac@gmail.com
Jonathon Grabowski	Gulf of Maine Research Institute	United States		jgrabowski@gmri.org
Vincent Guida	National Marine Fisheries Service	United States		Vincent.Guida@noaa.gov
Thomas C Lippmann	Center for Coastal and Ocean Mapping	United States		lippmann@ccom.unh.edu
Linda Mercer	ME Department of Marine Resources	United States		linda.mercer@maine.gov
Betsy Nicholson	NOAA Regional Coastal	United States		betsy.nicholson@noaa.gov

	Program Specialist		Print
Thomas Noji	National Marine Fisheries Service	United States	thomas.noji@noaa.gov
Daniel W Sampson	MA Office of Coastal Zone Management	United States	daniel.sampson@state.ma.us
Page C. Valentine	U.S. Geological Survey	United States	pvalentine@usgs.gov
Chris Williams	NH Department of Environmental Services	United States	cwilliams@des.state.nh.us
Matt Wingate	NOAA's Office of Coast Survey, Navigation Services Division	United States	matt.wingate@noaa.gov

<u>Updated:</u> 05/28/2009 1:17 PM



GULF OF MAINE TIMES / 2009-2010

Back to List of Programs

HIGHLIGHTS: Public face of the Council. Broad readership base. The present funding shortfall means that only one more online edition of the Times will be produced. There is the potential for small amounts of additional funding, which may enable the Times to exist issue to issue; however, this may not be feasible based on funding uncertainty and availability of the editor.

SECURED FUNDING

Stated in US Dollars (Indirect Included)

Expense 🖊

A. Editor (4 issues)	\$53,750
Printing/mailing (4 issues -	
not needed if web edition	
B. only)	\$45,470
D. 01119)	Ψ 10, 11 0

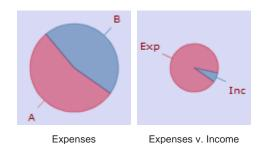
Total Expense \$99,220

Income /

A.	Donations	\$1,713
В.	Maine State Planning Office	\$5,000

Total Income \$6,713

FUNDS NEEDED \$92,507



OVERVIEW

Program Description 🖊

When the Times was established, the objective was to provide a newspaper that represents a transboundary voice for environmental and conservation activity within the Gulf of Maine. We are working to enhance the web presence of the Times by augmenting the content through updates between printed editions. While providing more information to our readers, we are hoping also to build sponsor loyalty.

More Info 🖊

Click to Visit Web Site

Deliverables4 editions of GOMTimes paper and web

• Articles cited, reprinted, etc. in other media.

Strengths: Signature product of GOMC. Highly effective editorial team in place. Readership of more than 10,000 throughout Gulf region.

Weaknesses: Current lack of sustainable funding sources. **Opportunities:** Having a minimum of an on-line version would ensure that the Times does not stop completely.

Threats: Funding /

Action Plan 🖊

List how program corresponds with the AP Cross-cutting activity for the Action Plan

Linkages 🖊

Internal: Cross-committee

External: We communicate the activities of other organizations and agencies within the Gulf of Maine

FUNDING /	Jul	Aug	Sep	Oct	Nov	Dec	Jan	Feb	Mar	Apr	May	Jun
Editor	0	×	×	×	×	×	×	×	×	×	×	×
Printing/Mailing	×	×	×	X	×	×	×	×	×	×	×	×

FUNDING PROPOSALS /

Activity	Funder	Type of Funds	Amount (US)	Decision Date	Result
Climate Change	NOAA/SARP	Cash	\$5,000		Denied

Mass indicators	Mass Environmental Trust	Cash	\$2,700	Print
GOMT Production	DFO	Cash	\$5,000	
GOMT Production	Donors	Cash	\$3,000	
EBM series	COMPASS, GOMCML, etc.	Cash	\$0	
GOMT production	US Congress/NEGC request	Cash	\$50,000	
Total			\$65,700	

COMMITTEE MEMBERSHIP 🖊

US Co-chair: Theresa Torrent Ellis (See below for contact information) **CA Co-chair:**

Member	Organization/Entity	Jurisdiction	Phone	Email
Theresa Torrent Ellis	Maine State Planning	Maine	207-287- 2351	theresa.torrent- ellis@maine.gov
Cathy Coletti	NH DES	New Hampshire	(603) 559- 0024	catherine.coletti@des.nh.gov
Anne Donovan	Mass CZM	Massachusetts		
Caroline Canning	Environment Canada	Nova Scotia		
Jane Spavold Tims	New Brunswick Dept of Environment	New Brunswick	(506) 457- 4846	Jane.Tims@gnb.ca

<u>Updated:</u> 05/21/2009 1:50 PM



GULFWATCH / 2009-2010

Back to List of Programs

HIGHLIGHTS: \$10,260 is needed for Inorganic Analysis lab cost. Expected funds would cover Gulfwatch Coordination and Organic Analysis. Recent success in increasing committee membership; however canadian cochair is needed.

SECURED FUNDING

Stated in US Dollars (Indirect Included)

Expense /

A. Coordinator	\$26,100
B. Analysis (Organic)	\$14,172
C. Data Report	\$5,250
D. Data Management	\$2,100
E. Analysis (Inorganic)	\$10,260
Communication Materials for F. Managers	\$50,000

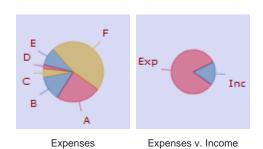
Total Expense \$107,882

Income /

A.	NOAA/Coord	\$7,559
B.	EC/Coord	\$14,439

Total Income \$21,998

FUNDS NEEDED \$85.884



OVERVIEW

Program Description /

The Gulfwatch Program collects, analyzes, and communicates data on chemical contaminants using blue mussels to assess the distribution and levels of contaminants in coastal waters in the Gulf of Maine. It is the only marine chemical contaminant monitoring program jointly coordinated by the US and Canada across international borders. Contaminants assessed include: 24 PAHs: 22 PCBs, 16 pesticides and 9 metals.

More Info 🖊

Click to Visit Web Site

- **Deliverables** 2009 mussel tissue sampling and analysis
 - Analysis and reporting on 2008 data.
 - Updating of on-line Gulfwatch Interactive Mapping Tool

Strengths: Long-term data series; data provider for ESIP; only monitoring program of its kind in CAN/US. /

Weaknesses: Lack of funds; reliance on year-to-year government funding; lack of Canadian participation on committee 🖋

Opportunities: Increased use by federal/state/provincial agencies for State of the Environment reporting; expand and build upon exisiting monitoring program to serve new clients.

Threats: Lack of funding; Retiring committee members and no new recruits. 🖊

Action Plan 🖊

List how program corresponds with the AP
2.1 Develop and disseminate tools for managers to use Gulfwatch data and analyses through partnerships with other regional efforts.

• 2.2 Continue to conduct the Gulfwatch program, integrating recommendations from the scientific program review.

Linkages / Internal: ESIP

External: NOAA Mussel Watch Program

FUNDING 🖊	Jui	Aug	Sep	UCT	NON	Dec	Jan	rep	ıvıar	Apr	ıvıay	Jun
Organic Analysis	×	×	×	×	×	×	×	×	×	×	×	×
Data Report	×	×	×	×	×	×	×	×	×	×	×	×
Data management	×	×	×	×	×	×	×	×	×	×	×	×

Communication Materials for Managers	×	×	×	×	×	×	×	×	×	×	×	Print
Coordination		0	0	×	×	×	×	×	×	×	×	- Frinc
Inorganic Analysis	×	×	×	×	×	×	×	×	×	×	×	×

Activity	Funder	Type of Funds	Amount (US)	Decision Date	Result
Organic Analysis	Environment Canada (O&M)	Cash	\$11,400		
End of FY 10 Coordinator, Analysis, data report, data management	US Congress/NEGC request	Cash	\$75,000		
End of FY10 Communication materials for Managers	US Congress/NEGC request	Cash	\$50,000		
Total			\$136,400		

COMMITTEE MEMBERSHIP /

US Co-chair: Jack Schwartz (See below for contact information) **CA Co-chair:**

Member	Organization/Entity	Jurisdiction	Phone	Email
Jack Schwartz	MA Division of Marine Fisheries	Massachusetts		
Peter Wells	Retired	Canada		
Darrell Taylor	NS Dept. of Environment	Nova Scotia		
David Page	Bowdoin College - Emeritus	Maine		
Steve Jones	Coordinator - University of NH	New Hampshire		
Jamie Aube - ANALYSIS	Environment Canada	Canada		
Jim Stahlnecker	Maine Environment Protection	Maine		
Bruce Thorpe - FIELD WORK	New Brunswick Dept of Fisheries	New Brunswick		
Peter Henniger - FIELD WORK	Environment Canada - retired	Canada		
Phil Trowlbridge	NH Dept. of Environmental Services	New Hampshire		
Shawn Roach - FIELD WORK	Dept. of Fisheries & Oceans - BIO	Canada		
Gareth Harding	Bedford Institute of Oceanography - Emeritus	Canada		

<u>Updated:</u> 05/21/2009 2:00 PM



HABITAT MONITORING / 2009-2010

Back to List of Programs

HIGHLIGHTS: No funding will mean that the new web-tool will remain a pilot project, and that coordination will have to be led by participating committee members.

SECURED FUNDING

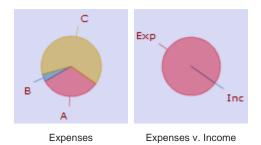
Stated in US Dollars (Indirect Included)

Expense /

A. Coordinator	\$29,150
B. IT Services	\$3,500
Decision Support System C. Development Contract	\$58,295
Total Expense	\$90,945
Income /	

Total Income \$0

FUNDS NEEDED \$90,945



OVERVIEW

Program Description /

The Habitat Monitoring Sub-committee facilitates regional coordination and dissemination of information on the distribution, extent, and condition of significant coastal and marine habitats. The subcommittee has developed a regional strategy for habitat monitoring and a prototype web-based tool for inputting, synthesizing, and reporting regional monitoring results. Tasks include populating the web tool with existing data on salt marsh and seagrass vegetation indicators; expanding the tool to include additional indicators of habitat integrity at multiple scales; and contributing information on regional habitat condition to the ESIP reporting tool.

More Info 🖊

- **Deliverables**Summary recommendations and presentations from the workshop on Status, Trends, and Conservation of Eelgrass in Atlantic Canada and the Northeastern United States held February 2009.
 - Completed web-based decision support tool for salt marsh and seagrass monitoring (contingent on securing funding)

Strengths: • Commitment of HMSC members; • strong foundation for regional coordination of habitat monitoring in a way to serve information needs of decision makers.

Weaknesses: • Lack of paid coordinator to implement HMSC regional monitoring plans; • Lack of funds to develop the prototype web-based Regional Habitat Monitoring Data System to completion.

Opportunities: • Development of proposals to fund completion of web-based tool for synthesizing and reporting regional habitat monitoring data.

Threats: Lack of funds.

Action Plan 🖊

List how program corresponds with the AP

• Directly supports AP 1.8; contributes to AP 1.23.

Internal: • ESIP – HMSC serves as Aquatic Habitats workgroup and provides large-scale habitat indicators for ESIP tool; • HRSC. HCSC, and GOMMI

External: Many federal, state, provincial, academic, and nongovernmental organizations with interest in and responsibility for coastal habitat conservation.

FUNDING /	Jul	Aug	Sep	Oct	Nov	Dec	Jan	Feb	Mar	Apr	May	Ju Print
Coordinator	×	×	×	×	×	×	×	×	×	×	×	>
IT Services	×	×	×	×	×	×	×	×	×	×	×	×
Development Contract	×	×	×	×	×	×	×	×	×	×	×	×

Activity	Funder	Type of Funds	Amount (US)	Decision Date	Result
Phase 2: Habitat Monitoring Data System	US Congress/NEGC request	Cash	\$125,000		
Total			\$125,000		

COMMITTEE MEMBERSHIP /

US Co-chair: CA Co-chair:

Member	Organization/Entity	Jurisdiction	Phone	Email
--------	---------------------	--------------	-------	-------

<u>Updated:</u> 05/19/2009 7:15 AM



HABITAT RESTORATION 🖊 2009-2010

Back to List of Programs

HIGHLIGHTS: Funding largely secured; however, some funding is still sought for the coordinator position.

SECURED FUNDING

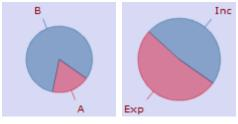
Stated in US Dollars (Indirect Included)

Expense /

Total Income

A. Restoration Coordinator B. Grant Expenditures (est.)	\$93,275 \$408,000
Total Expense	\$501,275
Income 🖊	
A. NOAA/NMFS III	\$461,275

FUNDS NEEDED \$40,000



Expenses Expenses v. Income

OVERVIEW

Program Description /

The Habitat Restoration Program has three major areas of focus: (1) the Habitat Restoration Subcommittee (made up of state, provincial, Canada, US, and NGO representatives) serves as a mechanism to share information on habitat restoration around the Gulf; (2) development of technical guidance and informational materials on habitat restoration priorities as driven by the subcommittee; and (3) providing funding and technical assistance to habitat restoration projects throughout the Gulf of Maine region through the GOMC/NOAA Community-based Habitat Restoration Partnership Grant Program.

More Info 🖊

\$461,275

Click to Visit Web Site

- Deliverables Funding and technical assistance of habitat restoration projects throughout the Gulf of Maine region up to the limits that funding will allow on an annual basis (currently at about \$350k per year).
 - Development of guidance manuals and interpretive publications on topics of interest and expertise of the Habitat Restoration Subcommittee on an as needed and as time allows basis.

Strengths: Committed team with considerable restoration/ecoloigcal expertise and strong interjurisdictional

Weaknesses: Declining non-federal match jeopardizes federal funding for the grant partnership; staffing constraints limit subcommittee activities.

Opportunities: Promote application of well-recognized restoration principles/methods and engage a dialogue on emerging issues (e.g. climate change) of relevance.

Threats: Loss or diminished funding will severly reduce the ability of the grants partnership and subcommittee to function.

Action Plan /

List how program corresponds with the AP

1.1 Continue to administer Habitat Restoration Partnership Grants

- 1.14 Develop and implement a social marketing campaign on the benefits of habitat restoration.
- 1.15 Investigate options for a technical-assistance program for voluntary habitat restoration by private landowners.
- 1.2 Maintain and expand the Gulf of Maine Habitat Restoration Web Portal



• 1.4 Collaborate with the foundation community to expand support for habitat restoration activities

Linkages 🖊

<u>Internal</u>: Habitat Restoration - Habitat monitoring subcommittees; Council Coordinator - Fund Development Coordinator; USGOMA

Director - Financial Assistant

External: Gulfwide restoration practitioners; restoration

researchers; CZM programs in ME, NH, MA; BoFEP Saltmarsh

and Restricted Tidal Systems Committee.

FUNDING /	Jul	Aug	Sep	Oct	Nov	Dec	Jan	Feb	Mar	Apr	May	Jun
Program Coordinator	0	0	0	0	0	0	×	X	×	×	×	×
Grants	0	0	0	0	0	0	0	0	0	0	0	0

FUNDING PROPOSALS 🖊

Activity	Funder	Type of Funds	Amount (US)	Decision Date	Result
Prepare Maine proposals (Through ME SPO)	National Fish & Wildlife Foundation	Cash	\$79,996		
Prepare gulf-wide, multi-resource restoration strategy	US Congress/Restoration Collaborative	Cash	\$200,000		
Total			\$279,996		

COMMITTEE MEMBERSHIP /

US Co-chair: John Catena (See below for contact information) **CA Co-chair:** E. Anita Hamilton (See below for contact information)

Member	Organization/Entity	Jurisdiction	Phone	Email
John Catena	NOAA Restoration Center	United States	978.281.9251	john.catena@noaa.gov
Ted Diers	New Hampshire Coastal Program	New Hampshire	603.559.0027	ted.diers@des.nh.gov
Hunt Durey	Massachusetts Office of Coastal Zone Management	Massachusetts	617.626.1245	hunt.durey@state.ma.us
E. Anita Hamilton	Department of Fisheries and Oceans	Canada	902.426.1642	hamiltona@mar.dfo -mpo.gc.ca
Liz Hertz	Maine State Planning Office	Maine	207.287.8061	elizabeth.hertz@maine.gov
Eric Hutchins	NOAA Restoration Center	United States	978.281.9313	eric.hutchins@noaa.gov
Slade Moore	Maine Coastal Program	Maine	207.287.8935	slade.moore@maine.gov

Updated: 05/22/2009 3:58 PM



SECRETARIAT 🖊 2009-2010

Back to List of Programs

HIGHLIGHTS: Critical to the functioning of Council. If all 09/10 Council dues are received and a meeting registration fee is implemented, then there will be no reduction from 08/09 funding levels. Reduction in funding means less support to the host jurisdiction and a need to reduce meeting costs.

SECURED FUNDING

Stated in US Dollars (Indirect Included)

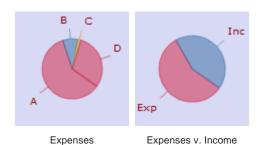
Expense /

A.	Council Coordination	\$40,050
В.	Meeting expense	\$5,400
C.	Award framing	\$1,100
D.	Administrative Assistant	\$20,000
To	tal Expense	\$66,550
. I OI	iai Expense	かんり かかい

Income 🖊

Total Income	\$50,025
NH DES in-kind Admin. D. Assis.	\$20,000
C. NH DES Direct CC Payment	\$20,000
B. Indirect Revenue	\$4,740
A. Annual Membership Dues	\$5,285

FUNDS NEEDED \$16,525



OVERVIEW

Program Description /

Secretariat ensures that the annual processes of the Gulf of Maine Council on the Marine Environment are effectively carried out with the input and participation of the appropriate people from within the organization. Although most of this is accomplished through the efforts of various committees and contractors, the Secretariat oversees the completion of many tasks pertinent to the group as a whole. The Secretariat facilitates communication among the Council, Management Committee, Working Group members and various committees. This work includes regular maintenance of membership and mai

More Info 🖋

Deliverables Council meetings

- Four Working Group meetings
- Meeting agendas and minutes
- Annual budget
- Annual report

Strengths: Rotating jurisdictions strengthen cooperation and sharing of work-load; contractors with experience and institutional knowledge 🖊

Weaknesses: Rotating jurisdictions requires considerable commitment from host jurisdiction, can't fund-raise for core services 🖋

Opportunities: In-kind staffing of Admininistrative Assistant position; use of technology to ease administrative burdens /

Threats: Funding shortfall; time constraints of Secretariat chair 🖊

Action Plan 🖊

List how program corresponds with the AP

The Secretarait is responsible for ensuring that the Council is properly functioning and able to meet its goals as defined in the AP.

Linkages /

Internal: Council, Working Group, Management Committee, Secretarat Team, US Assoc., CA Assoc.

External: None

FUNDING 🖊	Jul	Aug	Sep	Oct	Nov	Dec	Jan	Feb	Mar	Apr	May	Jun
Council Coordination		(0	0	©	0	×	×	×	×	×	×

Meeting Expe	nse	×	×	×	×	×	×	×	×	×	×	Print
Award Frami	ng 🗶	×	×	×	×	×	×	×	×	×	×	X
Administrative As	sistant	0	0		0	0	0	Ø	0	0	0	Ø

Activity	Funder	Type of Funds	Amount (US)	Decision Date	Result
Council Coordination	Indirect Revenue (from dues)	Cash	\$4,740		
Council Coordination	Annual Council Dues	Cash	\$5,285		
Meeting Expense/Awards	Meeting Registration Fee	Cash	\$6,500		
Activity	Funder		\$0		
Total			\$16,525		

COMMITTEE MEMBERSHIP /

US Co-chair:

CA Co-chair: Justin Huston (See below for contact information)

Member	Organization/Entity	Jurisdiction	Phone	Email
Justin Huston	NS Fisheries and Aquacuture	Nova Scotia	902-424-2996	hustonje@govns.ca
Michelle Chisholm	NS Fisheries and Aquacuture	Nova Scotia	902-424-1765	chishomb@gov.ns.ca
Michele Tremblay	Contractor	New Hampshire	603-796-2615	mlt@naturesource.net
Cindy Krum	Contractor	Maine	207-799-7474	ckrum@maine.rr.com

Updated: 06/16/2009 12:28 PM



SECURING FUNDS TO IMPLEMENT COUNCIL PROGRAMS / 2009-2010

Back to List of Programs

HIGHLIGHTS: Important core service given low funding levels for nearly all program areas. 30% reduction in funding from 08/09 levels, IF all 09-10 dues are received. Otherwise, reduction will be greater. Reduced funding means fund development efforts must be even more targeted, which means even greater engagement from committees in the fund development process.

SECURED FUNDING

Stated in US Dollars (Indirect Included)

Expense 🖊

A. Development Services \$46,700

Total Expense \$46,700

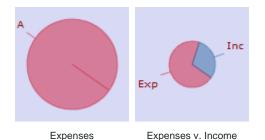
Income /

FUNDS NEEDED

A. Annual Council Dues \$19,845

Total Income \$19,845

\$26,855



OVERVIEW

Program Description /

The Council has identified fund development priorities and requested the Working Group and Committees to secure the funds necessary. The Fund Development Coordinator works collaboratively with them to articulate project goals and objectives, identify funding sources, write competitive proposals, and engage the funders in follow-up discussions.

More Info 🖋

Deliverables
At least ten grant proposals prepared in collaboration with
Committees/Subcommittees and submitted to funders

that implement 2009-10 Work Plan activities

Strengths: Working together we have demonstrated the ability to write competitive proposals and succeeded in securing funds. Weaknesses: Working Group and committee members are busy and it is difficult for them to help develop competitive proposals. Exchange rate can reduce CA contribution value in USD. Opportunities: The development of competitive ideas will increase the likelihood of securing grants. Further, some Council member organizations have development expertise that could be applied to Council fund development work.

Threats: The weakening economy will both decrease the dollars available and increase competition for discretionary dollars; shifting currency exchange rates.

Action Plan 🖊

List how program corresponds with the AP

• Fund development priorities established by the Council and consistent with the Action plan

Linkages 🖊

Internal: All priority program areas; Council Coordinator; US Gulf of Maine Association

External:

FUNDING /	Jul	Aug	Sep	Oct	Nov	Dec	Jan	Feb	Mar	Apr	May	Jun
Development Services	0	0	0	0	0	0	×	×	×	×	×	×

FUNDING PROPOSALS /

Amount Decision

Activity	Funder	Type of Funds	(US)	Date	Result	Print
Development Services	Annual Council Dues	Cash	\$19,845			
Total			\$19,845			

COMMITTEE MEMBERSHIP 🖊

US Co-chair: CA Co-chair:

Member Organization/Entity	Jurisdiction	Phone	Email
----------------------------	--------------	-------	-------

<u>Updated:</u> 06/16/2009 12:31 PM



WEB SERVICES **/** 2009-2010

Back to List of Programs

HIGHLIGHTS: Core-service that maintains and enhances the Council's webpage and information management. If all dues are received, funding will be in place for rmaintenance of the webpage and assistance to the Secretariat. Web services for committee work will have to be covered by funding received for committee projects. Funding option to free up dues for core services: Pay the server fee of \$6,300.

SECURED FUNDING

Stated in US Dollars (Indirect Included)

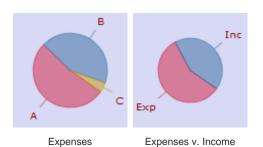
Expense /

A.	Core IT Services	\$23,365
В.	Program IT Services	\$19,200
C.	Server Fee	\$1,875
Tot	al Fynense	\$44 440

Income 🖊

Annual Council Dues Core IT A. Services	\$11,682
B. Server Fee	\$1,874
C. Project IT Services	\$19,202
Total Income	\$32,758

FUNDS NEEDED \$11,682



OVERVIEW

Program Description /

Council has continued to foster innovative approaches to sharing information and enhancing collaboration within the Gulf of Maine in order to promote conservation of the Marine Environment . Separate early public GOM web browsers were unified into gulfofmaine.org which was officially launched on 2 December 1998. The web services aim to provide GOM residents, businesses, commercial and recreational users, environmental stewards, managers, lawmakers and scientists with the information, tools and data needed to increase their awareness, knowledge and understanding of habitat, environmental and human health and vibrant communities within the GOM. Increased knowledge and collaboration promotes better lifestyle choices, best management practices as well as conservation, protection and restoration.

More Info 🖋

www.gulfofmaine.org

Deliverables www.gulfofmaine.org

- http://www.gulfofmaine.org/times/fallwinter2008/
- http://www.gulfofmaine.org/people_finder/
- http://www.gulfofmaine.org/ngo_directory/
- http://www.gulfofmaine.org/news/index.php#habitatrestoration2009-2010rfp

Strengths: This is a core funded activity. The usefulness of the technology (program) is beneficial to all sub-committees as well as to the public and managers, etc.

Weaknesses: The core funding in place does not cover current webservices needs. Extra enhancements require extra funding resources.

Opportunities: Sponsors to support web services components. **Interest**Threats: Inadequate support risks web services or components becoming dormant or poorly maintained. **Interest**

Action Plan

List how program corresponds with the AP
The Web Services Program serves the needs of all 3 goals.

Linkages /

Internal: All GOM Committees and sub-committees, list serves, Mapping Tools (ESIP, Habitat Restoration), GOM Times, Visionary Awards, Restoration Grants, databases (Restoration Inventory, Gulfwatch, People Finder, KnowledgeBase), Collaboration Tools External: GOMOOS, GOMODP

FUNDING /	Jul	Aug	Sep	Oct	Nov	Dec	Jan	Feb	Mar	Apr	May	Ju Print
Core IT Services	0	0	0	0	0	O	×	×	×	×	×	>
Program IT Services	×	X	×	×	×	×	×	×	×	×	×	×
Server Fee	0	0	0	0	0	©	×	×	×	×	×	×

Activity	Funder	Type of Funds	Amount (US)	Decision Date	Result
Server Fee / Core IT Services	Annual GOMC Dues	Cash	\$11,682		
Program IT Services (ESIP)	Mass Environmental Trust	Cash	\$3,500		Denied
Program IT Services (ESIP)	NOAA/SARP	Cash	\$13,350		Denied
Program IT Services (ESIP)	NH Coastal Program	Cash	\$4,500		Denied
Program It Services (Rest)	NMFS/NOAA	Cash	\$5,000		
Total			\$38,032		

COMMITTEE MEMBERSHIP /

US Co-chair: Paul Currier (See below for contact information) **CA Co-chair:** Jennifer Hackett (See below for contact information)

Member	Organization/Entity	Jurisdiction	Phone	Email
Paul Currier	NH Department of Environmental Services	United States	603.271.3289	pcurrier@des.state.nh.us
Jennifer Hackett	Department of Fisheries & Oceans Canada	Canada	902.426.1491	jennifer.hackett@dfo -mpo.gc.ca

Updated: 06/16/2009 12:45 PM